

An Active Feature Transformation Method For Attitude Recognition of Video Bloggers

Fasih Haider¹, Fahim A.Salim², Owen Conlan² and Saturnino Luz¹

¹IPHSI, University of Edinburgh, UK ²ADAPT Centre, Trinity College Dublin, Ireland

{Fasih.Haider, S.Luz}@ed.ac.uk, {salimf,owconlan}@scss.tcd.ie

Abstract

Video blogging is a form of unidirectional communication where a video blogger expresses his/her opinion about different issues. The success of a video blog is measured using metrics like the number of views and comments by online viewers. Researchers have highlighted the importance of non-verbal behaviours (e.g. attitudes) in the context of video blogging and showed that it correlates with the level of attention (number of views) gained by a video blog. Therefore, an automatic attitude recognition system can help potential video bloggers to train their attitudes. It can also be useful in developing video blogs summarization and searching tools. This study proposes a novel Active Feature Transformation (AFT) method for automatic recognition of attitudes (a form of non-verbal behaviour) in video blogs. The proposed method transforms the Melfrequency Cepstral Coefficient (MFCC) features for the classification task. The Principal Component Analysis (PCA) transformation is also used for comparison. Our results show that AFT outperforms PCA in terms of accuracy and dimensionality reduction for attitude recognition using linear discrimination analysis, 1-nearest neighbour and decision tree classifiers. Index Terms: Feature Engineering, Feature Transformation,

Feature Extraction, Attitude Recognition, Video Bloggers

1. Introduction

Video blogs (Vlogs) are a popular form of unidirectional communication through social media where the vlogger (video blogger) does not receive feedback from the viewers in real time, but viewers can provide their feedback later in the form of textual comments. Studies conducted on video blogs such as [1] concluded that the non-verbal behavior of the vlogger influences the level of attention gained by a video. Therefore, it is useful to automatically analyze non-verbal behavior in vlogs to gauge the vlogger's behavior and provide feedback so that they can improve their vlogs. In addition, automatic recognition of attitudes could also help in developing vlogs summarization and searching tools. In this study, we investigate attitude (states that may permeate strong emotions [2]) recognition.

In the discipline of affective computing, researchers have proposed many techniques to detect emotional states in different contexts ranging from human-human to human-machine communication [3, 4, 5]. However, analysis of vlogs has not been explored extensively in the literature. In one study, the facial expression, acoustic (speaking activity and prosodic features) and the multimodal information is used to predict the personality traits in vlogs using regression analysis [6]. A perceptual and acoustic analysis is performed for 12 different attitudes expressed by Portuguese speakers [7]. The results show that the audio-visual information provides a better perception of attitudes than any single modality. An analysis of speaking time, F0 energy, voice rate, speech turn along with head motions, looking time and proximity to camera in terms of Pearson's correlation (between non-verbal cues and the median number of log views) by Biel et al. [8] showed that the audio-visual cues are significantly correlated with the median number of log views.

An automatic attitude detection system for multimodal dialogue systems is proposed in [9] which used acoustic features. In the analysis on a subset of the data in [9], Madzlan et al. [10] analyzed the acoustic and high-level visual features (facial landmarks) to train a classifier to detect the attitude automatically. In it, the authors propose a three-class problem grouping the attitudes in the following three classes: positive, negative and neutral attitudes [10]. They defined friendliness attitude as neutral. Amusement and enthusiasm as positive attitudes, and 'frustration and impatience' as negative attitudes. The results show that the acoustic features (63.63%) provide better results than the visual features (50.6%). However, they did not perform fusion of features. In a different study [11], authors analyzed prosodic features of vlogger and found that these features (F0, voice quality and intensity) are correlated with a vlogger attitude, while in [12] they analyzed audio-visual features of vloggers for their attitude recognition. In all of the above studies, authors extracted the acoustic features using statistical functions (e.g. mean, standard deviation, maximum, minimum of prosodic and voice quality features) over a speech segment level (where the speech segment is a speech utterance). Ergodic Hidden Markov Models (HMM) are also employed to generate a representation over a speech segment level [13] but there is no clear interpretation of HMM states for emotion recognition as for automatic speech recognition (sub phoneme) [14]. Haider et al. analysed the acoustic and visual features for attitude recognition using audio and visual (Fisher vector representation of dense histogram of gradient, dense histogram of flow and dense motion boundary histogram) features [15]. Mel-frequency cepstral coefficients have been widely used in applications related to speech processing like speech recognition, speaker recognition and spoken expressions recognition. MFCC features are the short-term power spectrum of the audio signal which is sensitive to noise and duration of the frame used for calculating the features. When MFCC features are used in speech recognition tasks, they are extracted over a frame level of fixed duration, is typically 10 ms to 40 ms for speech recognition. However, the current emotion/affect recognition approaches calculate a statistical response of MFCC features over a speech segment level, with typical duration of a few seconds. It is our contention that using a statistical response of MFCC at the speech segment level for affect/emotion recognition would lose significant information. This is because the speech signal properties vary considerably more over larger (segment-length) speech segments than small (100 ms) frames. To overcome this problem, we propose a novel feature extraction method which transforms MFCC features to a lesser dimension than a statistical function. This is

done using a frame size of 100 ms with 67% overlap, and then transforming the results to represent the speech segments using a machine learning method, namely, self-organizing mapping. To the best of our knowledge, there is no study which demonstrates the discrimination power of such MFCC features for attitude recognition of vloggers. The contributions of this study are therefore:

- a demonstration of the discrimination power of MFCC features which are extracted over a speech segment level using statistical functions and their transformation by PCA for the recognition of six attitudes (Amusement (A), Enthusiasm (E), Friendliness (Fd), Frustration (Fr), Impatience (I) and Neutral (N)) of video bloggers, and
- 2. a novel Active Feature Transformation (AFT) method which can extract features at the speech segment level using a machine learning method (self-organizing maps) with reduced dimensionality. This method is evaluated for attitude recognition, as stated above.

The AFT can transform features which are extracted over speech segments of variable duration (variable duration of speech segments result in variable dimensions of features), where other feature extraction and selection methods require a fixed dimension data for transformation. To calculate a fixed dimension response for speech segments of variable duration, different approaches are used such as statistical-functional response and Fisher vector generation before deploying feature engineering and classification methods. In this study we are evaluating statistical-functional response over a speech segment level along with PCA against the AFT.

2. Active Feature Transformation Method

The Active Feature Transformation (AFT) method comprise of the following steps for features transformation:

- 1. First a speech segment (Si) is divided into n frames $(F_{k,Si})$ of fixed duration (100 ms) with an overlap of 67% with the neighbouring frame, where i = 1 : N and N represents the total number of speech segments (our case N = 613, as shown in Table 1), and k = 1 : n, that is k varies from 1 to n, the total number of frames in a speech segment (Si). Hence $F_{k,Si}$ is the k^{th} frame of i^{th} speech segment and 228 MFCC features are extracted over a frame $(F_{k,Si})$, instead of extracting them over speech segments of variable duration. The system architecture is depicted in Figure 2.
- 2. Clustering of frames: Instead of using statistical functionals of MFCC to reduce the dimensions for speech segments of variable duration, which results in loss of discriminating power, we used self organising maps (SOM) [16] for the clustering of frames into n clusters (C1, C2, ..., Cn), as depicted in Figure 3. Here n represents the cluster size for SOM (in our case n = 5:5:100).
- 3. Generation of an Active Feature transformation (AFT_{Si}) vector by calculating the number of frames in each cluster for each speech segment (Si) as depicted in Figure 3.
- 4. As the number of frames are different for each speech segment (i.e. the duration of all speech segment is not constant), we normalise the feature vector by dividing it

with the total number of frames present in each speech segment ($\sum AFT_{Si}$) as set out in Equation 1.

$$AFT_{Si_{norm}} = \frac{AFT_{Si}}{\sum AFT_{Si}} \tag{1}$$

3. Dataset

The video-blog dataset used in this study is the same used in [10] augmented with the annotation of a hundred segments with a neutral label [15]. In total, it contains the 613 audiovisual segments (for each subject the number of speech segments/instances is as follows: 34, 53, 54, 111, 46, 36, 93, 104, 34, 48) from around 250 different videos that are annotated for six different attitudes (Amusement-A, Enthusiasm-E, Friendliness-Fd, Frustration-Fr, Impatience-I and Neutral-N) as depicted in Table 1. The data annotation was performed by two annotators with an inter-coder agreement of 75% as reported in [17]. The data comes from 10 different native speakers of English. The duration of video clips is around 1-3 seconds. In this study, only the audio information is used.

 Table 1: Number of instances (speech segments/speech utterances) for each attitude in the dataset

Attitude	speech segments
Amusement	100
Enthusiasm	107
Friendliness	101
Frustration	103
Impatience	102
Neutral	100

4. Experimentation

This section describes the acoustic features extraction and classification methods.

4.1. Feature Extraction

We use the openSMILE [18] to extract the acoustic features using *emobase.config* configuration file which has been widely used for emotion recognition [3]. In this study we considered MFCC features which are in total 228 (a subset of 988 features extracted using *emobase.config*), and use three different features vectors for the following experiments:

- 1. Experiment one: 228 MFCC features extracted for each speech segment. OpenSMILE calculates an overall MFCC features response for speech segments with variable duration (1 - 3 seconds in this case) using statistical functionals such as mean, standard deviation, minimum, maximum, range values etc. The objective of calculating an overall response is to project the features on a fixed dimension (in this case it is 228) for machine learning methods (e.g. dimensionality reduction and classification).
- Experiment two: Transformed version of 228 MFCC (extracted by openSMILE) for each speech segment using PCA.
- 3. **Experiment three:** Transformed version of 228 MFCC features, which are extracted for a frame of fixed duration using AFT as described in 2.

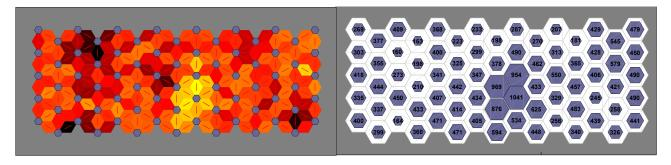


Figure 1: Left Figure indicates the distance between clusters (darker colour indicates more distance between clusters than lighter colours) and the right Figure indicates the number of frames present in each cluster

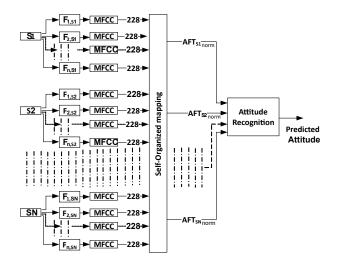


Figure 2: Attitude recognition process using the active feature transformation method

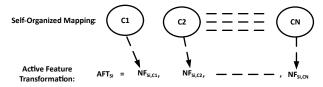


Figure 3: Active Feature Transformation: AFT_{Si} represents active feature transformation of i_{th} speech segment and $NF_{Si,Ck}$ represent total number of frames of i_{th} speech segment within k_{th} cluster. Where k = 1 : N and N is the total number of clusters

4.2. Classification Methods

The classification is performed using three different methods namely Linear Discriminant Analysis (LDA), Nearest Neighbour (KNN with K=1) and Decision Trees (DT). These classifiers are employed in MATLAB¹ using the statistics and machine learning toolbox in the 10-fold cross-validation setting. LDA works by assuming that the feature sets of the classes to be discerned are drawn from different Gaussian distributions and adopting a pseudo-linear discriminant analysis (i.e. using the pseudo-inverse of the covariance matrix [19]). KNN and DT are non-parametric, non-linear methods, included for comparison.

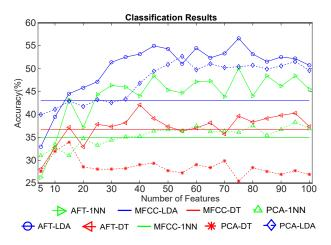


Figure 4: Classification results of LDA, KNN and DT using MFCC, PCA transformation of MFCC and Active Feature Transformation (AFT) of MFCC.

5. Result and Discussion

The classification is performed using the feature vectors described in section 4.1. The dataset is almost balanced for attitudes which results in a blind and majority guess (accuracy) of 16.67%. The classification results are depicted in Figure 4. It is observed that the LDA classifier provides better results than the 1NN and DT classifiers for all three feature vectors (MFCC, PCA transformation and AFT) and all the results are well above the blind guess (16.67%). The results obtained using MFCC (228 features) are set as baseline in this study. Previous studies [12, 11, 10, 15] do not evaluate the MFCC features for attitude recognition and use a large number of features (even more than number of instances [15]) which may result in over-fitting of machine learning models due to curse of dimensionality. However, in this study we used MFCC features for the classification task and also reduced the dimensionality of feature set using PCA as well as the proposed new method (AFT). We evaluated first 100 dimensions of PCA against the 100 dimensions of AFT. While the results show that PCA and AFT are unable to beat the baseline of MFCC using up to first 10 dimensions, when more than 10 dimensions of transformed features are used, then both PCA and AFT provide better results than the baseline MFCC features. It is also observed that PCA provides better results than AFT transformation before beating the baseline of MFCC. However, after beating the baseline AFT provides better results than PCA, and this difference is statistically significant. An Anova comparison of the accuracies of

¹http://uk.mathworks.com/products/matlab/ (June 2017)

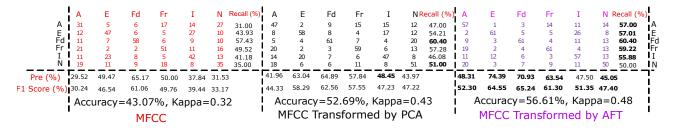


Figure 5: The confusion matrix of the best results (precision, recall and F1 Score in %) obtained using PCA and AFT feature transformation method along the results of MFCC without using any feature transformation method

PCA and AFT, for datasets of dimensionality greater than 10 dimensions shows higher mean values for AFT than PCA, and this difference is statistically significant for LDA ($p_{LDA} = 0.003$, $mean_{AFT-LDA} = 0.52$, $mean_{PCA-LDA} = 0.48$), 1NN ($p_{1NN} = 2.63e - 14$, $mean_{AFT-1NN} = 0.46$, $mean_{PCA-1NN} = 0.36$) and DT ($p_{DT} = 4.98e - 17$, $mean_{AFT-DT} = 0.38$, $mean_{PCA-DT} = 0.28$) classifiers.

AFT also provides better results with fewer dimensions than PCA (54.98% accuracy with 45 dimensions for the former, versus 52.69% accuracy with 55 dimensions for the latter). The best results are achieved with a cluster size of 75 for AFT (maximum accuray = 56.61%, κ =0.48, cluster size =75). The self-organising map results with a cluster size of 75 are depicted in Figure 1. This suggests that AFT features are able to capture the variations in the speech signal more accurately than MFCC and their PCA transformation.

From the confusion matrix of the best results of these experiments (Figure 5) it is observed that MFCC features provide less accurate results for all types of attitudes than PCA and AFT. The AFT provides better recall results than PCA but for neutral (PCA detected 51 instances (recall=51%) and AFT detected 50 instances correctly (recall=50%)) and friendliness (PCA and AFT detected 61 instances correctly (recall=60.40%)) there is almost no improvement in recall results. However the Amusement and Impatient recall results improves with AFT (57 instances of both are correctly detected (57% and 55.88% respectively)) features as compared to PCA (47 instances of both are correctly detected (47% and 46.08% respectively)). The AFT provides better precision results than PCA except only for Impatient where the AFT provides a precision of 48.45% for PCA and 47.50% for AFT. However the AFT provides the better F_1Score for all the attitudes than MFCC and 'PCA transformation of MFCC'. Moreover, the MFCC features provide an overall accuracy of 43.07% with Kappa factor [20] of 0.32 and 'PCA transformation of MFCC' provides an overall accuracy of 52.69% with Kappa factor of 0.43. However, the AFT of MFCC provides the best results with an overall accuracy off 56.361% with Kappa factor of 0.48 as depicted in Figure 5.

We use a Venn diagram to visualise commonalities in classification of the best classifier (LDA) for each experiment. In Figure 6, the blue circle (labelled Target) represents the annotated labels, the yellow circle (Exp.2) represents labels predicted by LDA using the MFCC features, the green circle (Exp.1) represents labels predicted using the AFT of MFCC, and finally the red circle (Exp.3) represents labels predicted using the PCA transformation of MFCC. From the overlaps shown in the Venn diagram, it is observed that there are 140 instances (18 of A, 27 of E, 21 of Fd, 22 of Fr, 29 of I and 23 of N) which have not been recognised by any of the feature set. However there are 160 instances (14 of A, 33 of E, 41 of Fd, 31 of Fr, 23 of I and 18 of N) which have been detected by all the three experiments. We also compared the predictive accuracies of our three best results using the mid-p-value McNemar test with a null hypotheses that, predicted labels of Exp.1, Exp.2 and Exp.3 have equal accuracy for predicting the target. The statistical test rejects the null hypotheses when compared with the results of MFCC features and transformed features (PCA and AFT) ($p_{\text{Exp.1-Exp.2}} = 1.0284e - 05$ and $p_{\text{Exp.1-Exp.3}} = 2.0194e - 08$) but is unable to reject the null hypothesis $p_{\text{Exp.2-Exp.3}} = 0.1078$) when the results of AFT and PCA are compared. This shows that although AFT provides better results than PCA on average, the difference is not statistically significant at the p < 0.05 level for the best results. However, AFT provides the best F_1Score for all the attitudes, as depicted in Figure 5. This demonstrates the strength of AFT over MFCC and PCA transformation of features.

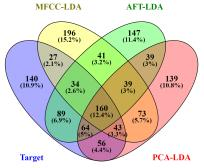


Figure 6: Mutual Relation: Venn Diagram of the best results of three experiments and annotated labels (Target).

6. Conclusion

A novel Active Feature Transformation (AFT) method has been proposed and used in an attitude recognition task. The results show that the AFT method is able to effectively reduce the dimensionality of MFCC features for attitude recognition. It outperformed the statistical-functional representation (MFCC Features) of features for speech segments and also outperformed principal component analysis in terms of accuracy and dimensionality reduction using linear discrimination analysis, 1-nearest neighbour and decision tree classifiers. In future we intend to evaluate the performance of the AFT method for multiple feature sets, including prosodic, voice quality, EEG, and image features on multiple prediction problems such as sound events detection, speaker recognition, emotion recognition, human action recognition and dementia recognition.

7. Acknowledgement

This research is supported by EU H2020 project SAAM under grant number 769661 at the University of Edinburgh, UK, and "ADAPT 13/RC/2106" project (http://www.adaptcentre.ie/) in the Design and Innovation Lab (DLab) at the School of Computer Science and Statistics, Trinity College Dublin, the University of Dublin, Ireland.

8. References

- Joan-Isaac Biel, Oya Aran, and Daniel Gatica-Perez, "You are known by how you vlog: Personality impressions and nonverbal behavior in youtube.," in *ICWSM*, 2011, pp. 446–449.
- [2] Mark P Zanna and John K Rempel, "Attitudes: A new look at an old concept. s. 315-334 in: Bar-tal, d./kruglanski, aw (hrsg.), the social psychology of knowledge," 1988.
- [3] Mengyi Liu, Ruiping Wang, Shaoxin Li, Shiguang Shan, Zhiwu Huang, and Xilin Chen, "Combining multiple kernel methods on riemannian manifold for emotion recognition in the wild," in *Proceedings of the 16th International Conference on Multimodal Interaction.* ACM, 2014, pp. 494–501.
- [4] Hayakawa Akira, Fasih Haider, Loredana Cerrato, Nick Campbell, and Saturnino Luz, "Detection of cognitive states and their correlation to speech recognition performance in speech-tospeech machine translation systems," in *Sixteenth Annual Conference of the International Speech Communication Association*, 2015, pp. 2539–2543.
- [5] Carl Vogel and Liliana Mamani Sanchez, "Epistemic signals and emoticons affect kudos," in *3rd IEEE Conference on Cognitive Infocommunications*, Péter Baranyi, Ed., 2012, pp. 517–522.
- [6] Joan-Isaac Biel, Lucía Teijeiro-Mosquera, and Daniel Gatica-Perez, "Facetube: predicting personality from facial expressions of emotion in online conversational video," in *Proceedings of the 14th ACM international conference on Multimodal interaction.* ACM, 2012, pp. 53–56.
- [7] João Antônio De Moraes, Albert Rilliard, Bruno Alberto de Oliveira Mota, and Takaaki Shochi, "Multimodal perception and production of attitudinal meaning in brazilian portuguese," *Proc. Speech Prosody, paper*, vol. 340, 2010.
- [8] Joan-Isaac Biel and Daniel Gatica-Perez, "Vlogsense: Conversational behavior and social attention in youtube," ACM Transactions on Multimedia Computing, Communications, and Applications (TOMM), vol. 7, no. 1, pp. 33, 2011.
- [9] Jens Allwood and Peter Juel Henrichsen, "Predicting the attitude flow in dialogue based on multi-modal speech cues," in NEALT Proceedings. Northern European Association for Language and Technology; 4th Nordic Symposium on Multimodal Communication; November 15-16; Gothenburg; Sweden. Linköping University Electronic Press, 2013, number 093, pp. 47–53.
- [10] Noor Alhusna Madzlan, Yuyun Huang, and Nick Campbell, "Automatic classification and prediction of attitudes: Audio-visual analysis of video blogs," in *International Conference on Speech* and Computer. Springer, 2015, pp. 96–104.
- [11] N Madzlan, Jingguang Han, Francesca Bonin, and Nick Campbell, "Towards automatic recognition of attitudes: Prosodic analysis of video blogs," *Speech Prosody, Dublin, Ireland*, pp. 91–94, 2014.
- [12] Noor Alhusna Madzlan, Jing Guang Han, Francesca Bonin, and Nick Campbell, "Automatic recognition of attitudes in video blogs-prosodic and visual feature analysis.," in *INTERSPEECH*, 2014, pp. 1826–1830.
- [13] Tin Lay Nwe, Say Wei Foo, and Liyanage C De Silva, "Speech emotion recognition using hidden markov models," *Speech communication*, vol. 41, no. 4, pp. 603–623, 2003.
- [14] Dmitri Bitouk, Ragini Verma, and Ani Nenkova, "Class-level spectral features for emotion recognition," *Speech communication*, vol. 52, no. 7, pp. 613–625, 2010.
- [15] Fasih Haider, Loredana Sundberg Cerrato, Saturnino Luz, and Nick Campbell, "Attitude recognition of video bloggers using audio-visual descriptors," in *Proceedings of the Workshop* on Multimodal Analyses Enabling Artificial Agents in Human-Machine Interaction, New York, NY, USA, 2016, MA3HMI '16, pp. 38–42, ACM.
- [16] Teuvo Kohonen, "The self-organizing map," *Neurocomputing*, vol. 21, no. 1-3, pp. 1–6, 1998.

- [17] Noor Alhusna Madzlan, Justine Reverdy, Francesca Bonin, Loredana Cerrato, and Nick Campbell, "Annotation and multimodal perception of attitudes: A study on video blogs," in *Proceedings from the 3rd European Symposium on Multimodal Communication, Dublin, September 17-18, 2015.* Linköping University Electronic Press, 2016, number 105, pp. 50–54.
- [18] Florian Eyben, Felix Weninger, Florian Groß, and Björn Schuller, "Recent developments in opensmile, the munich open-source multimedia feature extractor," in *Proceedings of the 21st ACM international conference on Multimedia*. ACM, 2013, pp. 835– 838.
- [19] Sarunas Raudys and Robert P. W. Duin, "Expected classification error of the Fisher linear classifier with pseudo-inverse covariance matrix," *Pattern Recognition Letters*, vol. 19, no. 5-6, pp. 385– 392, Apr. 1998.
- [20] J Richard Landis and Gary G Koch, "The measurement of observer agreement for categorical data," *biometrics*, pp. 159–174, 1977.