TOTAL VARIATION RECONSTRUCTION FOR COMPRESSIVE SENSING USING NONLOCAL LAGRANGIAN MULTIPLIER

Chien Van Trinh, Khanh Quoc Dinh, Viet Anh Nguyen, and Byeungwoo Jeon

School of Electrical and Computer Engineering, Sungkyunkwan University, Suwon, Korea {trinhchien, dqkhanh, vietanh, and bjeon}@skku.edu

ABSTRACT

Total variation has proved its effectiveness in solving inverse problems for compressive sensing. Besides, the nonlocal means filter used as regularization preserves textures well in recovered images, but it is quite complex to implement. In this paper, based on existence of both noise and image information in the Lagrangian multiplier, we propose a simple method called nonlocal Lagrangian multiplier (NLLM) in order to reduce noise while boosting useful image information. Experimental results show that the proposed NLLM is superior both in subjective and objective qualities of recovered image over other recovery algorithms.

Index Terms— Compressive sensing, Total Variation, Nonlocal Means Filter, Nonlocal Lagrangian multiplier

1. INTRODUCTION

An emerging framework of compressive sensing (CS) can reconstruct a vector u of length N from a measurement vector b of length M under certain conditions [1]. The measurement vector is sensed from an original image u by:

$$b = Au \tag{1}$$

Here, A is a measurement matrix. If the vector u is not sparse, the matrix A can be understood as being combined with an appropriate sparsifying transform. So far, many CS solutions have been developed, to name a few, Bayesian framework [2], Total variation (TV) [3-7], and Smooth Projected Landweber (SPL) [8]. Among them, TV is known to have better capability in preserving edges and boundaries compared to other recovery schemes [4]. It tries to optimize the constrained problem:

$$\lim_{u} \|D_m u\|_p \quad \text{s.t.} \quad Au = b \tag{2}$$

where $D = (D_x, D_y)$ denotes vertical and horizontal gradients, respectively. The anisotropic and isotropic TV is differentiated each other by setting the value of p to be 1 or 2 [4]. Because it is nonlinear and non-differentiable in terms of ℓ p-norm [4], $D_m u = w_m$ is set and the isotropic TV in (2) is:

m

$$\min_{w_m, u} \|w_m\|_2 \quad \text{s.t.} \quad D_m u = w_m, Au = b \tag{3}$$

There are many solutions for TV such as Bregman method [3] and augmented Lagrangian method [4-6]. In [4], the authors demonstrated the superiority of a special augmented Lagrangian TV called Augmented Lagrangian and Alternated Direction Algorithms (TVAL3) over the other state-ofthe-art algorithms. Despite of its already proven good recovery performance, similar to other TV algorithms, TVAL3 also has the problem coming from regularisers seeking for a piecewise constant solution, so they tend to lose detailed information [7] even though edge objects can be preserved [4]. By the way, motivated by nonlocal features of natural images [9], the nonlocal means (NLM) filter is used as a regularization term called nonlocal regularization for general TV [3, 5, 7], and, particularly, for the augmented Lagrangian TV [5]. Actually, an earlier regularization comes from [3], but it is based on Bregman TV and has a slight difference compared with [5].

Generally, employing extra regularizations like the nonlocal regularization makes the optimization model more complicated. In the augmented Lagrangian TV based CS recovery, we note that the Lagrangian multiplier representing for the gradient regularization contains not only noises but also image structures. Therefore, after updating the Lagrangian multipliers, we propose to apply a nonlocal means filter to reduce noise and preserve image information in the Lagrangian multiplier which represents gradient image. This proposed method is called nonlocal Lagrangian multiplier (NLLM). Experimental results manifest that our proposed method produces better quality of reconstructed images than both original augmented Lagrangian TV [4] and TV with nonlocal regularization [3, 5].


The rest of this paper is as follows. Section 2 briefly reviews the nonlocal regularization as well as the proposed NLLM. A proposed implementation of NLLM to TV reconstruction is presented in detail in section 3. Section 4 gives experimental results, and section 5 draws some conclusions.

2. NONLOCAL MEANS FILTER FOR IMAGE COMPRESSIVE SENSING RECOVERY

2.1. Nonlocal Regularization

The method of multipliers [11] is widely used in image processing [4-6, 14]. For CS recovery, the augmented La-

This work was supported by the National Research Foundation of Korea (NRF) grant funded by the Korean government (MSIP) (No. 2011-001-7578).



grangian TV [4] converts the constrained problem in (3) to the unconstrained minimization problem in (4) with subproblems w_m and u. v_m and λ , called Lagrangian multipliers, are updated by [4, 5, 14]:

$$\upsilon_m^{\ k} = \upsilon_m^{\ k-1} - \beta_m \left(D_m u^k - w_m^{\ k} \right)$$
$$\lambda^k = \lambda^{k-1} - \mu \left(A u^k - b \right) \tag{5}$$

Here, β_m and μ denote positive penalty parameters, and *k* is an iteration number. TVAL3 shows its superiority for sparse signals as MRI images, and it is effective in preserving edges of natural image, but not for textures [5].

By the way, the nonlocal regularization has been proposed by Buades et al. [9] for image deblurring. There are several alternative nonlocal models applied to CS recovery of natural images [3, 5]. The work [5] utilized the splitting technique [6] and the augmented Lagrangian TV [4] to minimize the constrained optimization problem:

$$\min_{w_m,z} \left\{ \left\| w_m \right\|_2 + \rho \left\| z - Fz \right\|_2^2 \right\} \ s.t. \ D_m u = w_m, Au = b, u = z$$
(6)

where *F* is the NLM filtering operator. The constrained optimization of (6) now turns to be (7) with extra penalty parameters (i.e., ρ and θ) and a new Lagrangian multiplier γ standing for a filtering operator. Besides, X. Zhang et al. also proposed another one for the Bregman TV [3]. The difficulty to take the first derivative for minimizing the *u* subproblem is avoided by relaxation of $Fu_{k+1} \cong Fu_k$ [3]. It means that *Fu* does not change much from previous iteration to the current one. In this paper, for fair comparison with [5], we will consider impact of nonlocal regularization and the relaxation in [3] to the augmented Lagrangian TV, so it is adapted for TVAL3 [4] as follows:

$$\min_{w_m,u} \|w_m\|_2 \, s.t. \, D_m u = w_m, Au = b, \|u - Fu\|_2 \le \varepsilon \tag{8}$$

After that, (8) is solved by the augmented Lagrangian method (i.e. the unconstrained optimization function is expressed by (9)) rather than the Bregman method [3]. Similar

to [4], (9) is only optimized by separate minimization of w_m and u subproblems. In other words, the minimized solution for the w_m subproblem can be found by the Shrinkage formula [4, 5, 14]. Thanks to the relaxation [3], the two constraints, Au = b and $||u - Fu||_2$, do not need to be split into separate subproblems as in [5]. Hence, the u subproblem is minimized by (9) with a gradient direction [4, 14] to reduce computation for calculating inverse matrices. Let's call this modified solver as TVNLR1 (i.e., it is distinguished from TVNLR [5]). It will be also compared with the proposed method of NLLM.

2.2. Proposed Nonlocal Lagrangian Multiplier (NLLM)

Although regularization employing the NLM filter can preserve texture of reconstructed images well, it makes the optimization function much complicated. From a viewpoint of the splitting technique [6], at each iteration, the method in [5] has to solve four subproblems of w_m (i.e., w_x and w_y), u, and z. Moreover, the solver in [5] is more complex both in u and z subproblems due to existence of extra variable of zrelated to the nonlocal regularization. In fact, minimization of the z subproblem increases computational complexity due to high cost of the nonlocal means filter. Finally, the extra Lagrangian multiplier γ representing filtering the image uneeds to be controlled.

In comparison with the method [5], the solver based on [3] for the augmented Lagrangian TV looks simpler than the solution proposed in [5] because the nonlocal regularization does not need to be split into a separate subproblem. Otherwise, compared to the original solver [4], this work still needs to solve the u subproblem which increases complexity. Therefore, a new approach based on some other prior information is investigated in this paper to utilize the NLM filter with lower cost.

In the augmented Lagrangian method, penalty parameters and Lagrangian multipliers are key factors to properly solve the convex optimization problems. Motivated by the importance of them, the authors in [10] proposed a scheme to update the penalty parameters according to the value of the Lagrangian multipliers so that optimization quality is improved compared to the conventional method [11]. However, for CS recovery, based on prior image information in the Lagrangian multiplier v_m , we exploit the NLM filter to update v_m .

It is clear that, from (4), the Lagrangian multipliers v_m and λ are matrices respectively representing the gradient images and the measurement vector *b*. Specially, the Lagrangian

$$\min_{w_m,u} \left\{ \left\{ \sum_{m \in (x,y)} \left(\|w_m\|_2 - \upsilon_m^T \left(D_m u - w_m \right) + \left(\beta_m / 2 \right) \|D_m u - w_m\|_2^2 \right) - \lambda^T \left(Au - b \right) + \frac{\mu}{2} \|Au - b\|_2^2 \right\} \tag{4}$$

$$\min_{w_m,u,z} \left\{ \left(\sum_{m \in (x,y)} \|w_m\|_2 - \nu_m^T (D_m u - w_m) + (\beta_m / 2) \|D_m u - w_m\|_2^2 \right) - \lambda^T (Au - b) + \frac{\mu}{2} \|Au - b\|_2^2 + \rho \|z - Fz\|_2^2 - \gamma^T (u - z) + \frac{\theta}{2} \|u - z\|_2^2 \right\}$$
(7)

$$\min_{w_m,u} \left\{ \left(\sum_{m \in \{x,y\}} \|w_m\|_2 - \nu_m^T (D_m u - w_m) + (\beta_m / 2) \|D_m u - w_m\|_2^2 \right) - \lambda^T (Au - b) + \frac{\mu}{2} \|Au - b\|_2^2 - \gamma^T (u - Fu) + \frac{\theta}{2} \|u - Fu\|_2^2 \right\}$$
(9)

multiplier v_m is updated from the gradient image $D_m u$. Hence, v_m is seen as an erroneous version of gradient image $D_m u$ containing lots of noise if it is updated by the traditional method (by (5)) as illustrated in Fig. 1(a). Furthermore, according to the splitting technique [6], v_m takes part in solving not only the w_m subproblem as in (4), but also the usubproblem (i.e., see (12)). Therefore, more exact v_m will provide a more accurate solution to the w_m subproblem and better reconstructed image u. Consequently, a proper change of $\boldsymbol{\upsilon}_m$ is expected to enrich the quality of the augmented Lagrangian TV algorithm. Much noise contained in v_m gives rise to less structural information as visualized in Fig. 1(a). Hence, it naturally calls for necessity of noise reduction for enhanced structures. In this context, some lowpass filters as Wiener filter or Gaussian filter are conceivable, but they can easily make the reconstructed image over-smoothed [14]. Instead, by noting its strengths in denoising and preserving textures in images, the NLM filter is applied to v_m to form a new solution consisting of following two steps:

Step 1:
$$a = v_m^{k-1} - \beta_m \left(D_m u^k - w_m^{-k} \right)$$

Step 2: $v_m^k = Fa$

The Lagrangian multiplier v_m is first updated by the traditional method (i.e. denoted by *a* in the step 1) [4, 5, 14], and then the NLM filter is used to reduce noise and artifacts (i.e. the step 2). Fig. 1(b) backs up its effectiveness. Thanks to the NLM filter, noise hardly occurs in v_x , thus edge objects and details of Lena's hair are shown much clearer if compared with a result using the traditional method in Fig. 1(a).

3. AUGMENTED LAGRANGIAN TV USING NLLM

3.1. Implement NLLM to Augmented Lagrangian TV

The effectiveness of the proposed method is evaluated using augmented Lagrangian TV [4, 14]. Since it is difficult to directly minimize the cost function of (4) with both w_m and u at the same time, the splitting technique [4, 6] is used to separate the cost function into subproblems of w_m and u. It means that, at each iteration, (4) minimizes the subproblems of w_m and u separately under an assumption that a solution of the other subproblem is available.

 $\mathbf{w}_{\mathbf{m}}$ subproblem: Given *u*, the optimization problem associated with w_m can be expressed by:

$$\min_{w_m} \left(\sum_{m \in (x,y)} \|w_m\|_2 - \nu_m^T (D_m u - w_m) + (\beta_m / 2) \|D_m u - w_m\|_2^2 \right)$$
(10)

The closed form of (10) is formulated by the Shrinkage formula [4, 14] with \odot denoting an element-wise product:

$$w_m = \max\left\{ \left\| D_m u - \frac{\upsilon_m}{\beta_m} \right\|_2 - \frac{1}{\beta_m}, 0 \right\} \odot \frac{\left(D_m u - \upsilon_m / \beta_m \right)}{\left\| D_m u - \upsilon_m / \beta_m \right\|_2}$$
(11)

u subproblem: Given w_m , the u subproblem is equivalent to:

$$\min_{u} \left\{ \sum_{\substack{m \in (x,y) \\ -\lambda^{T} (Au-b) + (\mu/2) \|Au-b\|_{2}^{2}}} \sum_{m \in (x,y)} \left\| D_{m}u - w_{m} \|_{2}^{2} \right\}$$
(12)

Table 1: Augmented Lagrangian TV reconstruction using NLLM							
Input: Measurement matrix A, measurement vector b, Lagrangian							
multipliers and penalty parameters, $u_0 = A^T b$							
While Outer stopping criteria unsatisfied do							
While Inner stopping criteria unsatisfied do							
Solve w_m subproblem by computing (11)							
Solve u subproblem by computing (13) with estimation of							
gradient direction via (14)							
End							
Update multiplier v_m using NLM filter by (15)							
Update multiplier λ by (16)							
End							

Output: The final CS recovered image

The solution \hat{u} in the minimization of (13) is sought by the steepest descent with the Barzilai–Borwein step α [4]:

$$\hat{u} = u - \alpha d \tag{13}$$

where d stands for the gradient direction of the object function of (14), and is calculated by:

$$d = \sum_{m \in (x,y)} D_m^T \left(\beta D_m u - w_m - v_m\right) + \mu A^T \left(Au - b\right) - A^T \lambda$$
(14)

The Lagrangian multiplier v_m is updated as follows:

$$a = v_m^{k-1} - \beta_m \left(D_m u^k - w_m^k \right)$$

$$v_m^k = Fa$$
(15)

The Lagrangian multiplier λ is still updated by traditional method as in [4, 5, 14]:

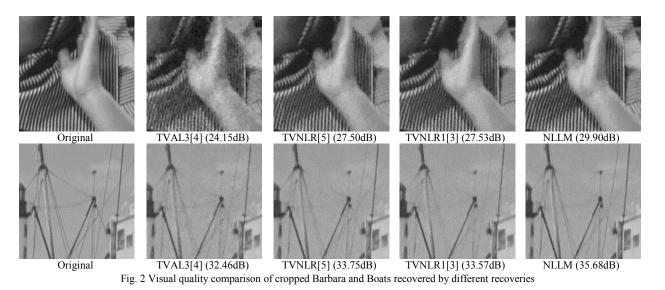
$$\lambda^{k} = \lambda^{k-1} - \mu \left(A u^{k} - b \right) \tag{16}$$

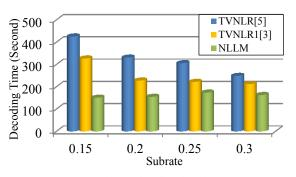
The proposed update of v_m is integrated into the augmented Lagrangian TV as briefly depicted by Table 1.

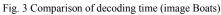
3.2. Discussion

Recently, researchers [12, 13] have investigated about reducing error in gradient domain for denoising. The authors [12] confirm that application of the bilateral filter for gradient image attains good quality of denoised images. The gradient matching method proposed in [13] shows excellent ability in preserving texture of denoised images. Additionally, for CS recovery, theorem 2 in [15] states that the spatial error is bounded by the gradient error. It means that the smaller gradient error results in the smaller error in spatial domain. With all analyses above, using NLLM (i.e., the Lagrangian multiplier v_m is considered as an erroneous version of gradient image) promises better performance than that of using the NLM filter as nonlocal regularizations [3, 5] working with error in spatial domain.

Compared with TVAL3 in [4], CS recoveries employing TVNLR [5], TVNLR1 [3], and NLLM increase computational complexity due to the computational cost of NLM filter [14]. More clearly, if the search range and size of similarity patches of NLM filter are $[-S,S]^2$ and (2W + 1)(2W + 1), respectively, then, with an image of size $N \times N$, the computational complexity of this filter is $O(N^2(2S + 1)^2(2W + 1)^2)$. Obviously, the NLM filter takes high cost due to the large size of natural images. Both TVNLR [5] and TVNLR1 [3] employ the NLM filter to solve the subproblems, so they suffer much from the computational burden of







the NLM filter. By contrast, NLLM only calls the NLM filter if the solutions of u and w_m satisfy the inner stopping criterion [4], so it is expected to lower cost than the NLM filter used as regularization. One more advantage of NLLM compared with TVNLR [5] and TVNLR1 [3] is that it does not increase the optimization complexity of subproblems compared with the original TVAL3 [4].

4. EXPERIMENTAL RESULTS

Performance of proposed algorithm is evaluated by using natural images of size 256x256. In our experiments, CS measurements are acquired using a Gaussian random matrix in [5]. The penalty parameters are empirically selected to obtain the best quality of recovered images in terms of PSNR (μ =512, β_m =32, ρ =1, θ =4, α =1). The searching window size of the NLM filter is 13x13, whilst its neighborhood is of size 7x7. The filtering parameter is set to 0.03 if the NLM filter is used as nonlocal regularization [5], and it is set to 0.19 for NLLM. The simulation uses MatlabR2011a running on a desktop Intel Core i3, RAM 4G.

Table 2 indicates the quality of images recovered by methods using the NLM filter composing of TVNLR [5], TVNLR1 [3], and NLLM compared with TVAL3 [4]. It is obvious to see that all proposed methods TVNLR [5], TVNLR1 [3], and NLLM improve the objective quality of

recovered images against the original TVAL3 [4] for all tested images. The PSNR improvement over TVAL3 [4] is up to 2.71dB, 2.73dB and 4.49dB for TVNLR [5], TVNLR1 [3], and NLLM, respectively. Among the three proposed methods, NLLM which is the simplest in terms of implementation achieves notable increments in recovered image quality. On average of four tested images, NLLM gains PSNR of by about 2.66dB compared with TVAL3 [4]. Although TVNLR1 [3] and TVNLR [5] are more complex than NLLM, the average PSNR gain is only by about 1.31dB and 1.51dB, respectively. Specially, for the image Boats which contains weak edge objects, NLLM method is better than TVNLR [5] by up to 1.22dB. The method applying the NLM filter as regularization seems to be only slightly efficient for image Monarch containing blurred objects, whilst NLLM significantly improves recovered image quality.

Comparisons in PSNR of the proposed method with some CS recoveries of tree-structured CS with variational Bayesian analysis using Discrete Cosine Transform (TSDCT) [2], SPL using Discrete Wavelet Transform (SPLDWT) [8], and SPL using Dual-tree Discrete Wavelet Transform (SPLDDWT) [8] are also shown in Table 3. Thanks to the Table 2: Performance comparison of nonlocal regularizations and the

proposed method (PSNR: dB)							
Subrate		0.15	0.2	0.25	0.3		
Barbara	TVAL3[4]	23.31	24.23	25.03	26.08		
	TVNLR [5]	24.46	25.93	27.42	28.63		
	TVNLR1 [3]	24.26	25.79	27.27	28.46		
	NLLM	24.30	26.42	28.72	30.57		
Leaves	TVAL3[4]	21.17	23.18	24.99	26.77		
	TVNLR [5]	23.34	25.68	27.70	29.26		
	TVNLR1 [3]	23.17	25.52	27.72	29.20		
	NLLM	24.35	26.81	28.72	30.27		
Mon- arch	TVAL3[4]	26.48	28.21	30.10	31.57		
	TVNLR [5]	26.93	28.65	30.06	31.52		
	TVNLR1 [3]	26.77	28.46	29.61	31.22		
	NLLM	28.40	30.08	31.71	32.98		
Boats	TVAL3[4]	26.96	28.55	29.89	31.14		
	TVNLR [5]	28.36	29.92	31.34	32.54		
	TVNLR1 [3]	28.16	29.73	31.04	32.31		
	NLLM	29.45	31.06	32.69	33.76		

NLM filter, noise is well suppressed in the Lagrangian multiplier v_m , so NLLM has better quality of reconstructed images than the other methods. Compared with TSDCT [2], our method outperform by up to 7.36dB (image Monarch at subrate 0.3). Furthermore, NLLM is not only better than TSDCT [2], but also than SPLDWT [8]. In the best case (i.e., with image Leaves at subrate 0.3), PSNR gain by NLLM is about 6.88dB. As shown in Table 3, the SPLDDWT [8] provides the second best performance in most of the considered subrates and images, but NLLM also has PSNR gain by up to 7.04dB with image Leaves.

Fig. 2 compares subjective quality of reconstructed images of cropped Barbara and Boat at subrate 0.3. The recovered image Barbara demonstrates that NLLM achieves significant improvement in subjective quality. It better preserves details of objects such as scarf lines. Moreover, NLLM can recover some weak edge objects on the image Boats better than others.

The decoding time of three TV recoveries using the NLM filter (i.e., TVNLR [5], TVNLR1 [3], NLLM) is compared in Fig. 3 for image Boats. At all considered subrates, TVNLR [5] demands the longest computational time (e.g., at subrate 0.15, the decoding time is 426s) to recover images because it needs to solve 4 subproblems, while at the same subrate, TVNLR1 spends 327s to solve the 3 subproblems. Moreover, the NLM filter should be applied in per iteration since TVNLR [5] and TVNLR1 [3] use it as regularization. As a result, they suffer much from the computational complexity of NLM filter. In contrast, NLLM only uses the NLM filter in case of sufficient change of u and w_m subproblems, so it spends the least decoding of 151s. Roughly speaking, TVNLR [5] and TVNLR1 [3] averagely take more decoding time than NLLM by 3 and 2 times, respectively.

5. CONCLUSION

This paper proposes a new approach to update the Lagrangian multiplier for TV reconstruction called Nonlocal Lagrangian multiplier (NLLM). Different from TV recovery using the NLM filter as regularization for optimization function, NLLM utilizes the NLM filter to update the Lagrangian multiplier. Although NLLM is much simpler to implement than that using the nonlocal means filter as regularization in terms of implementation, its experimental results demonstrate significant improvement of recovered images both in subjective and objective qualities.

REFERENCES

- D. L. Donoho, "Compressive Sensing," *IEEE Trans. on In*form. Theory, vol. 52, no. 4, pp. 1289-1306, Apr. 2006.
- [2] L. He, H. Chen, and L. Carin, "Tree-structured Compressive Sensing with Variational Bayesian Analysis," *IEEE Signal Process. Letters*, vol. 17, no. 3, pp. 233 – 236, 2010.
- [3] X. Zhang, M. Burger, X. Bresson, and S. Osher, "Bregmanized Nonlocal Regularization for Deconvolution and

Table 3: Performance comparison of various CS recoveries (PSNR: dB)

Subrate		0.15	0.2	0.25	0.3		
Barbara	TSDCT [2]	22.79	23.57	24.61	25.57		
	SPLDWT [8]	23.35	23.96	24.74	25.42		
	SPLDDWT[8]	23.63	24.32	25.00	25.67		
	NLLM	24.30	26.42	28.72	30.57		
Leaves	TSDCT [2]	19.02	20.81	22.13	23.39		
	SPLDWT [8]	19.56	20.99	21.99	22.86		
	SPLDDWT[8]	19.98	21.37	22.36	23.22		
	NLLM	24.35	26.81	28.72	30.27		
Mon- arch	TSDCT [2]	21.62	23.39	24.55	25.62		
	SPLDWT [8]	23.11	24.72	25.90	27.19		
	SPLDDWT[8]	23.68	25.26	26.41	27.80		
	NLLM	28.40	30.08	31.71	32.98		
Boats	TSDCT [2]	24.84	26.33	27.61	28.97		
	SPLDWT [8]	25.73	26.79	27.84	28.81		
	SPLDDWT[8]	25.99	27.02	28.05	29.02		
	NLLM	29.45	31.06	32.69	33.76		
Sugar Deconstruction " SIAM Low and 2 and 252 276							

Sparse Reconstruction," *SIAM Jour.*, vol. 3, pp. 253-276, 2010.

- [4] C. Li, W. Yin, H. Jiang, and Y. Zhang, "An Efficient Augmented Lagrangian Method with Applications to Total Variation Minimization," *Jour. of Computational Optimization and Applications*, vol. 56, issue. 3, pp. 507-530, Dec. 2013.
- [5] J. Zhang, S. Liu, D. Zhao, R. Xiong, and S. Ma, "Improved Total Variation based Image Compressive Sensing Recovery by Nonlocal Regularization," *Proc. of IEEE Intern. Sym. On Circuits and Systems*, pp. 2836-2839, May 2013.
- [6] M. Afonso, J. M. Bioucas-Dias, and M. A. T. Figueiredo, "Fast Image Recovery using Variable Splitting and Constrained Optimization," *IEEE Trans. on Image Process.*, vol. 19, no. 9, pp. 2345-2356, Sep. 2010.
- [7] W. Dong, X. Yang, and G. Shi, "Compressive Sensing via Reweighted TV and Nonlocal Sparsity Regularization," *IET Electronic Letters*, vol. 9, no. 3, Jan. 2013.
- [8] S. Mun and J. E. Fowler, "Block Compressed Sensing of Images using Directional Transforms," *Proc. of IEEE Intern. Conf. on Image Process. (ICIP)*, pp. 3021-3024, Nov. 2009.
- [9] A. Buades, B. Coll, and J. M. Morel, "Image Enhancement by Non-Local Reverse Heat Equation", *CMLA 2006-22*, 2006.
- [10] M. Kim and D. Choi, "A New Penalty Parameter Update Rule in the Augmented Lagrange Multiplier Method for Dynamic Response Optimization," *KSME Jour.*, vol. 14, no. 10, pp. 1122-1130, 2000.
- [11] S. Boyd, N. Parikh, E. Chu, B. Peleato, and J. Eckstein, "Distributed Optimization and Statistical Learning via the Alternating Direction Method of Multipliers," *Jour. of Found. and Trends in Machine Learning*, vol. 3, no. 1, pp. 1-122, 2011.
- [12] Z. Li, J. Zheng, Z. Zhu, S. Wu, and S. Rahardja, "A Bilateral Filter in Gradient Domain," in *Proc. of ICASSP*, pp. 1113-1116, Mar. 2012.
- [13] W. Zuo, L. Zhang, C. Song, and D. Zhang, "Texture Enhanced Image Denoising via Gradient Histogram Preservation," in *Proc. of IEEE Conf. Comp. Vision and Pattern Recognition*, pp. 1203-1210, Jun. 2013.
- [14] C. V. Trinh, K. Q. Dinh, V. A. Nguyen, B. Jeon, and D. Sim, "Compressive Sensing Recovery with Improved Hybrid Filter," in *Proc. of IEEE Inter. Congress on Image and Sig. Process.*, pp. 186-191, Dec. 2013.
- [15] D. Needell and R. Ward, "Stable Image Reconstruction Using Total Variation Minimization," *SIAM Jour. on Image Science*, vol. 6, no. 2, pp. 1035-1058, Jun. 2013.